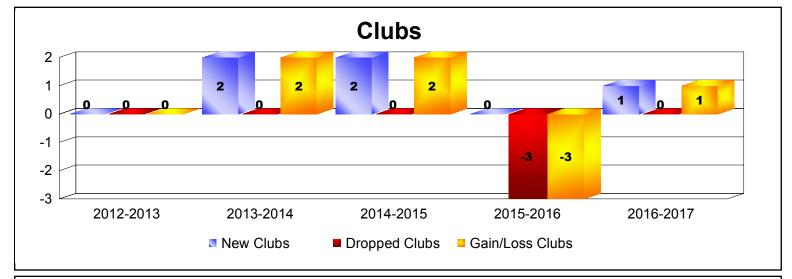
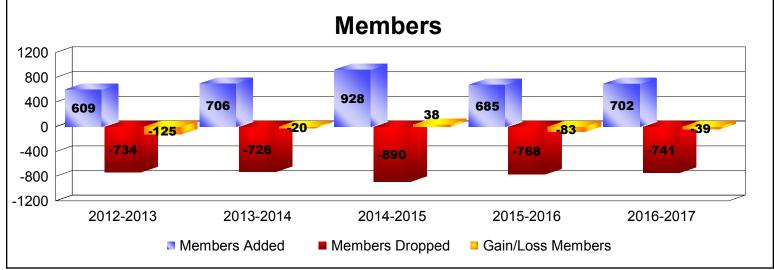
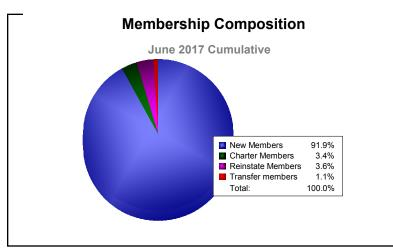
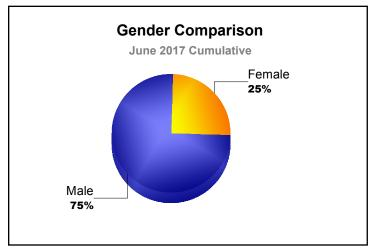
District 355 C
As of June 2017 Cumulative

Year	New Clubs	Dropped Clubs	Gain/ Loss Clubs	New Members	Charter Members	Reinstate Members	Transfer Members	Total Member Added	Total Members Dropped	Gain/ Loss Members
2012-2013	0	0	0	596	3	7	3	609	-734	-125
2013-2014	2	0	2	643	48	13	2	706	-726	-20
2014-2015	2	0	2	828	79	16	5	928	-890	38
2015-2016	0	-3	-3	648	5	23	9	685	-768	-83
2016-2017	1	0	1	645	24	25	8	702	-741	-39
Average	1	-1	0	672	32	17	5	726	-772	-46









MBR0065 Page 1 of 1 7/21/2017 12:51:14PM